

Cambridge International Examinations Cambridge International General Certificate of Secondary Education

| CANDIDATE NAME | | | | | |
|-------------------|---|--|---|---|---------------|
| CENTER NUMBER | | | | CANDIDATE NUMBER | |
| | 2 (112) | | | | 0444/11 |
| WATTEWATOS | 5 (03) | | | | 0444/11 |
| Paper 1 (Core) | | | | | May/June 2017 |
| | | | | | 1 hour |
| Candidates ans | wer on t | the Question Paper. | | | |
| Additional Mater | rials: | Geometrical instru | ments | | |
| | NAME CENTER NUMBER MATHEMATICS Paper 1 (Core) Candidates ans | NAME CENTER NUMBER MATHEMATICS (US) Paper 1 (Core) | NAME CENTER NUMBER MATHEMATICS (US) Paper 1 (Core) Candidates answer on the Question Paper. | NAME CENTER NUMBER MATHEMATICS (US) Paper 1 (Core) Candidates answer on the Question Paper. | NAME |

READ THESE INSTRUCTIONS FIRST

Write your Center number, candidate number and name on all the work you hand in.

Write in dark blue or black pen.

You may use an HB pencil for any diagrams or graphs. Do not use staples, paper clips, glue or correction fluid.

DO NOT WRITE IN ANY BARCODES.

Answer all questions. CALCULATORS MUST NOT BE USED IN THIS PAPER. All answers should be given in their simplest form.

If work is needed for any question it must be shown in the space provided.

The number of points is given in parentheses [] at the end of each question or part question. The total of the points for this paper is 56.

This document consists of **12** printed pages.



Formula List

2

| Area, A , of triangle, base b , height h . | $A = \frac{1}{2}bh$ |
|--|--------------------------|
| Area, A, of circle, radius r. | $A = \pi r^2$ |
| Circumference, C, of circle, radius r. | $C = 2\pi r$ |
| Lateral surface area, A , of cylinder of radius r , height h . | $A=2\pi rh$ |
| Surface area, A , of sphere of radius r . | $A = 4\pi r^2$ |
| Volume, <i>V</i> , of prism, cross-sectional area <i>A</i> , length <i>l</i> . | V = Al |
| Volume, V , of cylinder of radius r , height h . | $V = \pi r^2 h$ |
| Volume, V , of sphere of radius r . | $V = \frac{4}{3}\pi r^3$ |

- 1 Write, in figures, the number seventy thousand and twenty.
- 2 Write, as a fraction, the value of 5^{-2} .

.....[1]

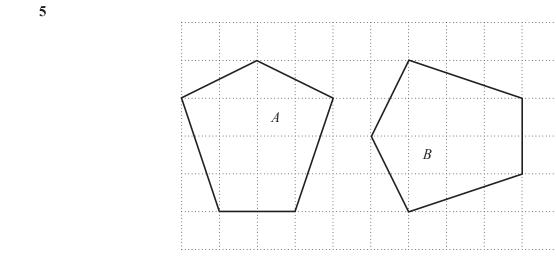
.....[1]

3 The thickness of one sheet of paper is 5×10^{-2} mm. Work out the thickness of 100 sheets of paper.

.....mm [1]

4 Simplify. $(x^2)^5$

.....[1]



Choose the mathematical word from the list to complete this statement.

congruent

opposite

Pentagon A is to pentagon B.

reflected

translated

[1]

| | | | 4 | | | |
|---|---|-----------------|------|----|----|-----|
| 6 | 31 | 33 | 35 | 37 | 39 | |
| | From the list, write d | own a prime num | ber. | | | |
| | | | | | | [1] |
| 7 | Write 23.4571 correc (a) 4 significant dig | | | | | |
| | (b) the nearest 10. | | | | | [1] |
| 8 | Factor completely. | $12n^2 - 4mn$ | | | | [1] |
| | | | | | | [2] |

9 Find the greatest common factor (GCF) of 126 and 150.

.....[2]

| Place | Temperature (°C) |
|----------|------------------|
| Helsinki | -7 |
| Chicago | -10 |
| London | 3 |
| Moscow | -4 |
| Bangkok | 26 |

10 The table shows the temperatures in five places at 10 am one day in January.

(a) Which place was the coldest?

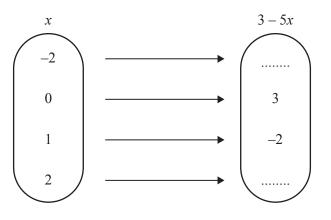
(b) At 2 pm the temperature in Helsinki had increased by 4 °C.
 Write down the temperature in Helsinki at 2 pm.
°C [1]

11 Expand and simplify.

$$7(2x+3y) - x(14-y)$$

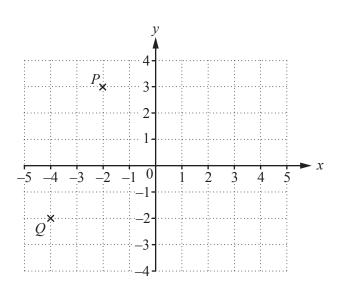
.....[2]

12 Complete the mapping diagram for the function $f: x \to 3-5x$.



[2]





(a) *P* is the point (-2, 3) and *Q* is the point (-4, -2). Find \overrightarrow{PQ} .

(b) *R* is the point
$$(1, -2)$$
 and $\overrightarrow{RS} = \begin{pmatrix} 3 \\ 4 \end{pmatrix}$.

Find the co-ordinates of the point *S*.

(.....)[1]

 $\overrightarrow{PQ} = \left(\begin{array}{c} \\ \end{array} \right)$

14 Manuel changes 4500 Mexican Pesos to dollars. He receives \$250.

Complete this statement about the exchange rate.

\$1 = Mexican Pesos

[2]

[1]

15 Maria asks 50 students in her school when their birthday is. She records the information in the table.

| | Jan to Mar | Apr to Jun | Jul to Sep | Oct to Dec |
|---------------------|------------|------------|------------|------------|
| Number of birthdays | 9 | 21 | 14 | 6 |

7

(a) Find the relative frequency of a student having a birthday in April, May or June.

.....[1]

(b) There are 500 students in the school.

Estimate the number of students who have a birthday in April, May or June.

.....[1]

16 Work out $\frac{\sqrt[3]{64}}{6^2}$.

Write your answer as a fraction in its lowest terms.

.....[2]

 $17 \qquad 2s = t(5+v)$

Solve for *v*.

8

(b) In each of these, insert one pair of brackets to make the statement correct.

(i)
$$3 \times 5 + 2 + 2 = 23$$
 [1]

(ii)
$$12 \div 4 + 2 = 2$$
 [1]

19 Work out $1\frac{2}{3} + \frac{5}{7}$.

Give your answer as a mixed number in its simplest form.

.....[3]

20 Solve the system of linear equations. You must show all your working.

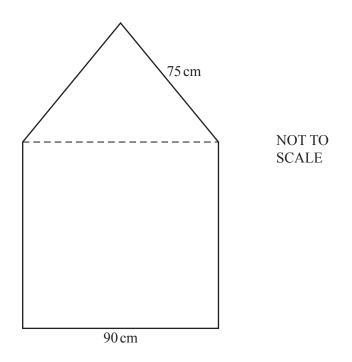
$$5x - 2y = 24$$
$$7x + 4y = -14$$

| x = | |
|-----|-----|
| y = | [3] |

https://xtremepape.rs/

0444/11/M/J/17

21 The diagram shows a notice board.



The board is in the shape of an isosceles triangle joined to a square with side 90 cm.

(a) Work out the perimeter of the board.

..... cm [1]

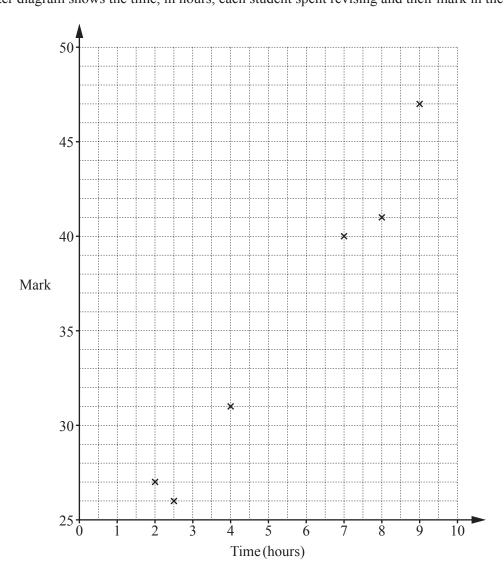
(b) The ratio height of triangle : side of square = 2 : 3.

(i) Work out the height of the triangle.

(ii) Work out the total area of the board. Give your answer in square meters.

.....m²[3]

22 Six students revise for a test. The scatter diagram shows the time, in hours, each student spent revising and their mark in the test.



(a) The data for two more students is shown in the table.

| Time (hours) | 4.5 | 6.5 |
|--------------|-----|-----|
| Mark | 33 | 35 |

Plot these two points on the scatter diagram.

- (b) What type of correlation is shown on the scatter diagram?
- (c) Draw a line of best fit on the scatter diagram.
- (d) Another student spent 5.5 hours revising.

Estimate a mark for this student.

.....[1]

© UCLES 2017

0444/11/M/J/17

.....[1]

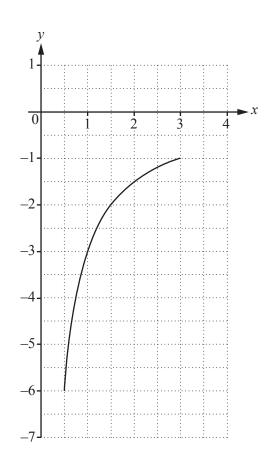
[1]

[1]

(a) $f(x) = x^2 - 2$ 23

- (i) Find the value of f(-3).
- Find f(7p) in its simplest form. (ii)

(b)



The diagram shows the graph of y = g(x) where $g(x) = \frac{a}{x}$ for $0.5 \le x \le b$. a and b are integers.

(i) Find the value of *a*.

Write down the value of *b*. (ii)

Write down the range of g(x). (iii)

 $a = \dots [1]$

 $b = \dots [1]$

Question 24 is printed on the next page.

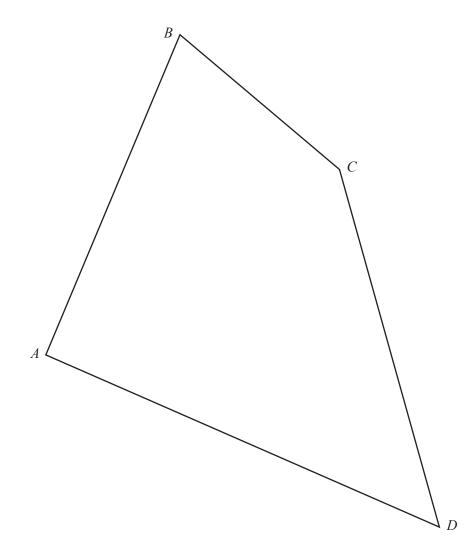
© UCLES 2017

0444/11/M/J/17

[Turn over

.....[1]

.....[1]



The diagram shows a quadrilateral ABCD.

Using a straight edge and compass only, construct

(a) the perpendicular bisector of the line *AB*,
(b) the bisector of the angle *ADC*.

https://xtremepape.rs/

Permission to reproduce items where third-party owned material protected by copyright is included has been sought and cleared where possible. Every reasonable effort has been made by the publisher (UCLES) to trace copyright holders, but if any items requiring clearance have unwittingly been included, the publisher will be pleased to make amends at the earliest possible opportunity.

To avoid the issue of disclosure of answer-related information to candidates, all copyright acknowledgements are reproduced online in the Cambridge International Examinations Copyright Acknowledgements Booklet. This is produced for each series of examinations and is freely available to download at www.cie.org.uk after the live examination series.

Cambridge International Examinations is part of the Cambridge Assessment Group. Cambridge Assessment is the brand name of University of Cambridge Local Examinations Syndicate (UCLES), which is itself a department of the University of Cambridge.